Product Specification



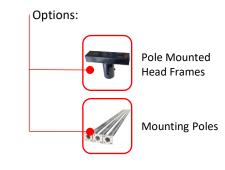




150w V24 Slimline LED Flood Light

Product Features

- 150w
- 5000K
- Full range power input 90~305VAC
- Aluminium die cast housing
- Tempered glass face
- 120° Symmetrical Beam Angle
- 309 x 362 x 53mm
- Rating: IP66
- Weight: 3.18kg







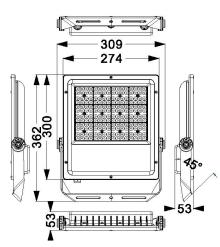
Model	Watt	Size	ССТ	Lumens	Beam Angle	Trim Colour	Weight
FL-150S-V	150w	309 x 362 x 53mm	5000K	24,240lm	120°	Black	3.18kg



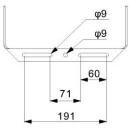
Lighting LED

•

150w V24 Slimline LED Flood Light



Mounting Holes



Options:



Pole Mounted Head Frames Single Model: SL-HF-1 Double Model: SL-HF-2 Triple Model: SL-HF-3 Available in Galvanised or PC options



Contact for options Available in Galvanised or PC options

Poles and head frames are available in galvanised or powder coated finishes

Specification				
Model	FL-150S-V			
Colour Temperature (1CCT)	5000K			
Lumen (lm)	24,240Im			
Efficiency (lm/w)	>166lm/w			
Light Source	LED			
CRI (%)	≥80			
Beam Angle	120°			
Power Requirement	90~305VAC			
Power Consumption	146w			
Dimmable	No			
Housing	Diecast aluminium with toughened glass lens			
Lifespan	>50,000 hours			
Operation Temperature	-20°C~+60°C			
Product Dimension	309 x 362 x 53mm			
Impact Rating	IK08			
Weight	3.18kg			
Protection Rating	IP66			
Warranty	5 Years			

Specifications are subject to change without notice