







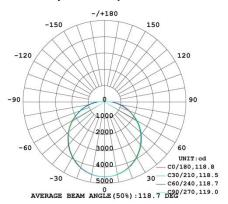
LED Canopy Light – 150W


Model: SCL-150W-VS

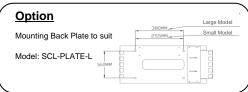
S-tech's surface mount LED canopy lights are suitable for both outdoor and indoor commercial applications such as loading docks, petrol stations, food processing plants and common areas.

Product Features

- Only consumes 150w of power
- Aluminium die cast housing
- Opal polycarbonate face
- Long operating life and performance
- 120° Beam Angle
- IP65 Waterproof housing
- Easy connect junction box on rear











SPECIFICATION	
Colour	Cool White (5000K)
Lumen (Im)	14805lm
LED Efficiency (Lm/w)	>140lm/w
Light Source	SMD LED's
CRI (%)	>80%
Beam Angle	120°
Power Requirement	AC 100~240V
Power Consumption	150W
Housing	Die Cast Aluminium and Opal PC Lens
Lifespan	> 40,000 hours
Operation Temperature	-20°C~+40°C
Dimension (mm)	580 (L) × 580 (W) x 120 (D)
Weight	11.2kg
Protection Rating	IP65
Warranty	5 years